TARLETON STATE UNIVERSITY.



IPEDS Flat File Uploading

Presenter Name:

John Carroll

Director of Institutional Analytics

Upon Completion, you will be able to:

- Recognize the benefits of uploading files into IPEDS.
- Locate online supporting documentation for creating flat files to upload into IPEDS.
- Describe the steps needed to create files to upload to IPEDS.
- Define variables used in creating files for uploading into IPEDS.
- Describe the steps required to upload flat files into IPEDS.



Raise your hand...

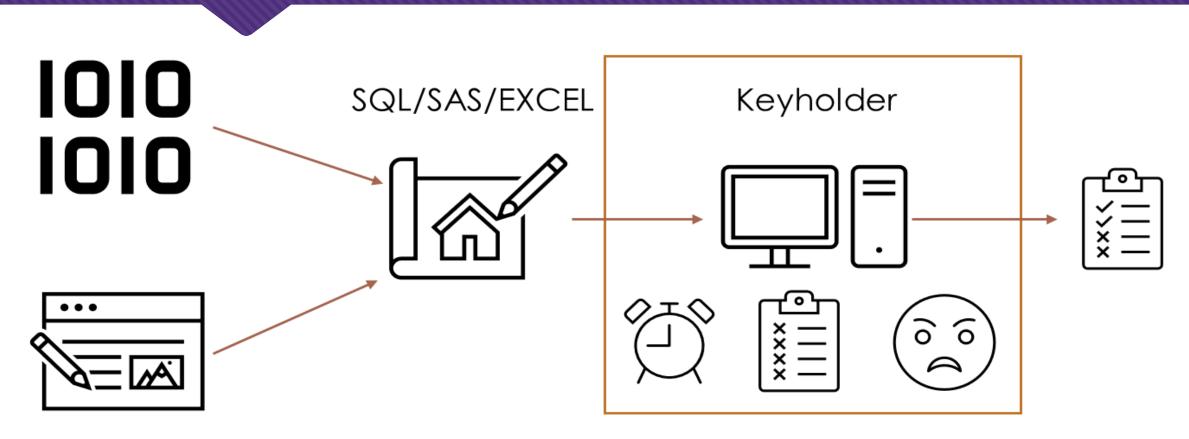
- O If you are new to TAIR.
- O If you are new to IPEDS.
- O If you are a first-year or are going to be a coordinator.
- O If you are a first-year or are going to be a keyholder.
- O If you have been a coordinator for more than a year.
- O If you have been a keyholder for more than a year.
- O If you currently manually enter your data.



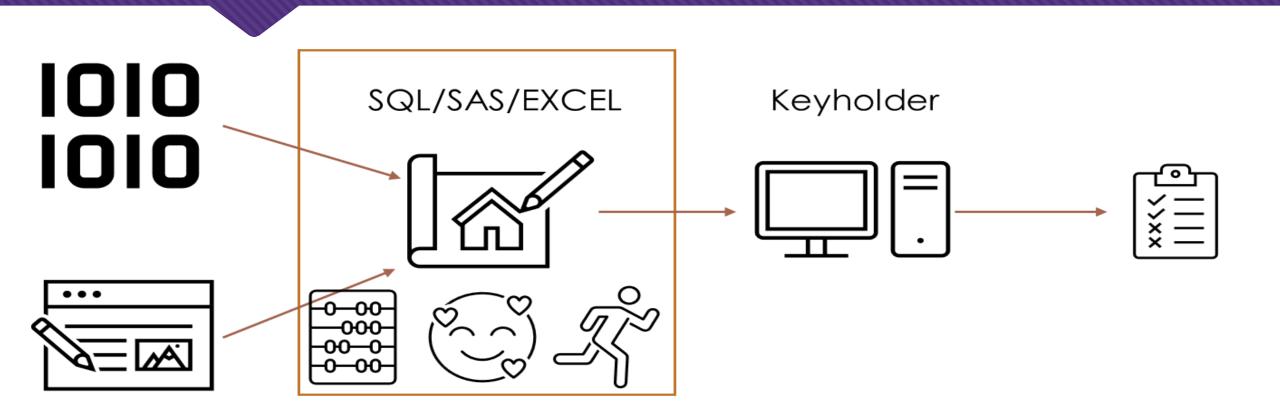
Benefits of using a flat file



Current Process



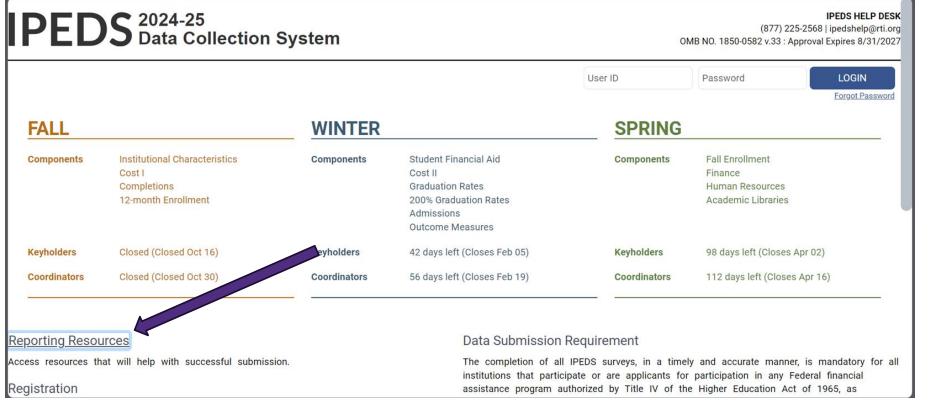




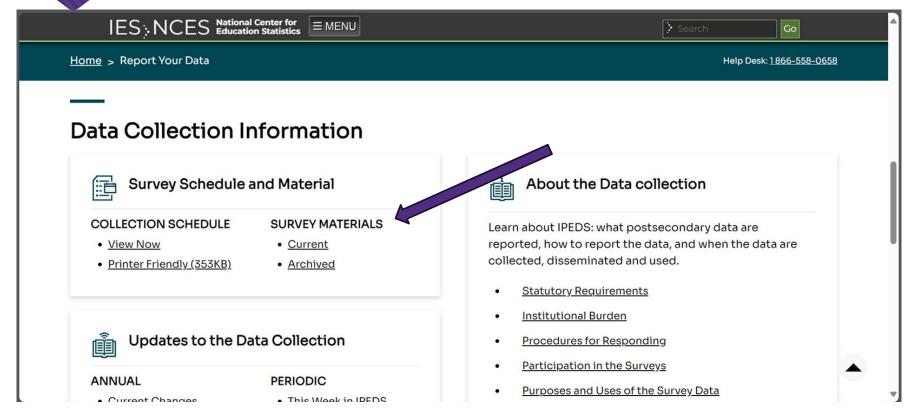


Locate Documentation



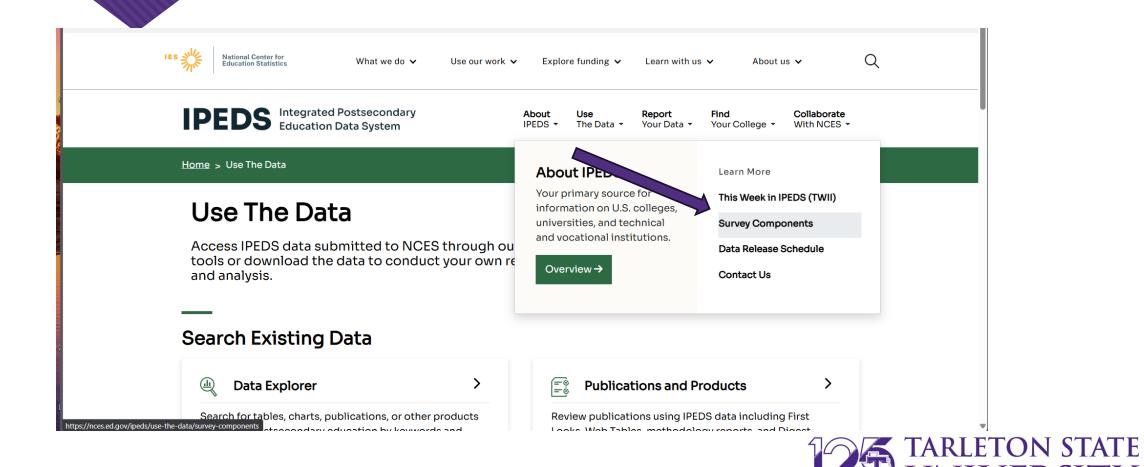


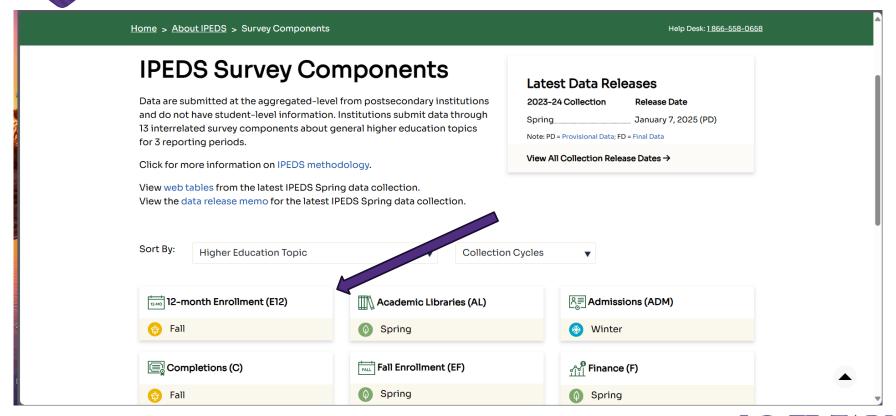




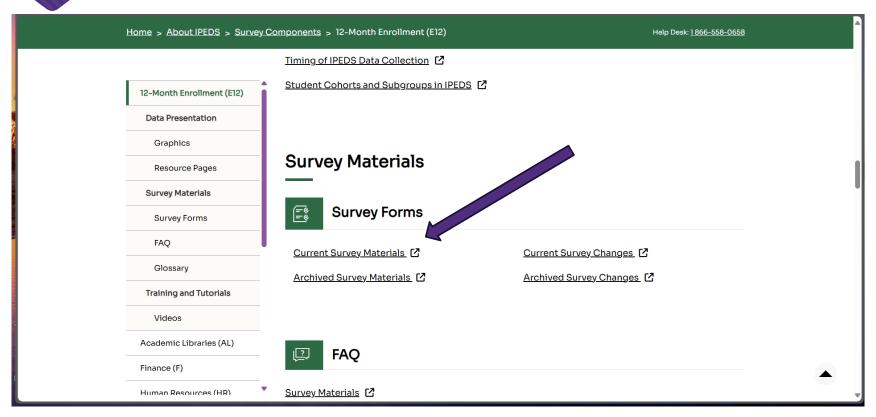


Or. . .











2024-25 Survey Materials										
Please answer the following questions to access survey materials. These answers will narrow down the list of survey materials of interest to you: To access the entire list of Survey Materials, click "View All" Required fields are indicated with asterisks (*). Search by Institution will not work until the institution completes the Institutional Characteristics survey.										
Search by Institution	Search by Institution									
Unit ID: or i	Name:	Texas A&M University-Central Texas	*							
The survey materials returned for a particular institution If you have questions concerning this, please contact the		•	sees during data entry.							
		OR								
Search by Criteria										
Level of Institution * 4-year and above	○ 2-y	rear	C Less-than-2-year							
Control of Institution * Public	O Pri	vate, not-for-profit	O Private, for-profit							
Predominant Calendar System * Academic (semester, Quarter, trimester, 4-1-4)	○ Pro	ogram (differs by program, continuous basis)	O Hybrid/Mixed (Other academic calendar)							
Institution grants degrees Yes	○ No									



Completions	Package	Form	Instructions	FAQ	Import Spec.	2025-26 Changes
Completions for all institutions					-	N/A
12-month Enrollment	Package	Form	Instructions	FAQ	Import Spec.	2025-26 Changes
12-month Enrollment for 4-year degree-granting institutions					(N/A
Student Financial Aid	Package	Form	Instructions	FAQ	Import Spec.	2025-26 Changes
Student Financial Aid for institutions reporting on a fall cohort (academic reporters)						
Student Financial Aid for institutions with graduate students only					-	N/A
Cost II	Package	Form	Instructions	FAQ	Import Spec.	2025-26 Changes
Cost II for academic year tuition reporters						N/A



IPEDS 2024-25 Import Specifications: 12-month Enrollment for July 1, 2023 - June 30, 2024

Applies to: 4-year degree-granting institutions

File type: Fixed Length/Positional (*.txt)

IPEDS 2024-25 Import Specifications: 12-month Enrollment for July 1, 2023 - June 30, 2024

Applies to: 4-year degree-granting institutions

File type: Key Value Pair File (*.TXT)

UNITID=nnnnn,SURVSECT=E1D,PART=A,LINE=1,RACE=1,SEX=1,COUNT=nnn

UNITID=nnnnn,SURVSECT=E1D,PART=A,LINE=1,RACE=1,SEX=2,COUNT=nnn

UNITID=nnnnnn,SURVSECT=E1D,PART=A,LINE=1,RACE=2,SEX=1,COUNT=nnnn

UNITID=nnnnn,SURVSECT=E1D,PART=A,LINE=1,RACE=2,SEX=2,COUNT=nnn

UNITID=nnnnn,SURVSECT=E1D,PART=A,LINE=2,RACE=j,SEX=k,COUNT=nnn

UNITID=nnnnnn,SURVSECT=E1D,PART=C,LINE=2,ENROLL_EXCLUSIVE=nnnnnn,ENROLL_SOME=nnnnnn



Identify Variables



Unduplicated Count									
UNITID	N	UNITID	Valid UnitID						
SURVSECT	AN	Survey Section	"E1D"						
PART	AN	Part of survey section	"A" = Unduplicated headcount						
LINE	N	Student level	i = 1,2,3,7,11,15,16,17,21,25, and 99 (refer to student level table (Part A) in appendix).						
RACE	N	Race/ethnicity	j = 1 to 11, (refer to race/ethnicity table (Part A) table in appendix).						
SEX	N	Sex	k= 1-Men, 2-Women, 3-Grand Total. Do not include SEX=3 in import file. It will be generated.						
COUNT	N	Unduplicated count	1 to 999999, for zero value see note below.						



Appendix

Student level table (Part A)

- 1 Full-time, first-time degree/certificate-seeking undergraduate
- 2 Full-time, transfer-in degree/certificate-seeking undergraduate
- 3 Full-time, continuing degree/certificate-seeking undergraduate
- 6 Total full-time degree/certificate-seeking undergraduate will be generated on export file. Do not include in import file.
- 7 Full-time, non-degree/certificate-seeking undergraduate
- 8 Total full-time undergraduate will be generated on export file. Do not include in import file.
- 11 Full-time, Graduate
- 15 Part-time, first-time degree/certificate-seeking undergraduate
- 16 Part-time, transfer-in degree/certificate-seeking undergraduate
- 17 Part-time, continuing degree/certificate-seeking undergraduate
- 20 Total part-time degree/certificate-seeking undergraduate will be generated on export file. Do not include in import file.
- 21 Part-time, non-degree/certificate-seeking undergraduate
- 22 Total part-time undergraduate will be generated on export file. Do not include in import file.
- 25 Part-time, Graduate
- 99 Total graduate will be generated on export file. Do not include in import file.
- 29 Grand total will be generated on export file. Do not include in import file.

Race/ethnicity table (Part A)

- 1 U.S. Nonresident
- 2 Hispanic/Latino
- 3 American Indian or Alaska Native
- 4 Asian
- 5 Black or African American
- 6 Native Hawaiian or Other Pacific Islander
- 7 White
- 8 Two or more races
- 9 Race and ethnicity unknown
- 10 Total will be generated. Do not include in import file.
- 11 Grand total will be generated. Do not include in import file.



What the Item says

1-Full-Time, First-Time, degree/certificate-seeking, undergraduate 7-Full-Time, non-degree/certificate-seeking, undergraduate 11-Full-Time, graduate



What you will need

```
FTPT (1 = Full-time / 2 = Part-time)

FTC (1 = First-Time / 2 = Transfer / 3 = Continuing)

DS (1 = Degree Seeking / 2 = Non-Degree Seeking)

Level (1 = Undergraduate / 2 = Graduate)
```



Preparing data



Pull / Combine Data

Identify data needed and locations

CBM's

ID

Semester

Year

CRN

Student Information System

Class start date

Academic Period

Workday

Instructor Hire Date

Staff Demographics

Other Functions

Race

Military

ID	ACADEMIC_PERIOD	CRN
S000000001	202301	10189
S000000001	202301	10504
S000000002	202306	60071
\$00000003	202306	60157
\$00000004	202306	60052
\$00000005	202208	80182
\$00000005	202208	80184
\$00000005	202208	80616
\$00000005	202301	10260
\$00000005	202301	10270
\$00000005	202301	10307
8000000006	202208	80183
8000000006	202208	80184
8000000006	202208	80162
8000000006	202301	10265
8000000006	202301	10267
8000000006	202306	60093
\$000000006	202306	60095



ID	Term	CRN	FTPT	FTC	DS	Level	PartA_N
S00000001	202301	10189	1	1	1	1	1
S00000002	202306	60071	1	3	2	1	7
S00000005	202301	10260	1	3	1	2	11

Case when FTPT = 1 and FTC = 1 and DS = 1 and Level = 1 Then PartA_N = 1 when FTPT = 1 and DS = 2 and Level = 1 Then PartA_N = 7 when FTPT = 1 Level = 2 Then PartA_N = 11

. . .



Update via IPEDS Definitions

ID	SEX	student_classification	RACE	enroll_exclusive	enroll_some	population	status
S000000001	2	1	5	1	0	2	2
S000000002	2	2	7	1	0	1	2
\$00000003	1	2	7	1	0	1	2
\$00000004	2	1	7	0	0	3	2
\$00000005	2	2	7	0	1	3	1
8000000006	2	2	5	0	0	3	1



Verify counts in Excel / Power BI / Tableau

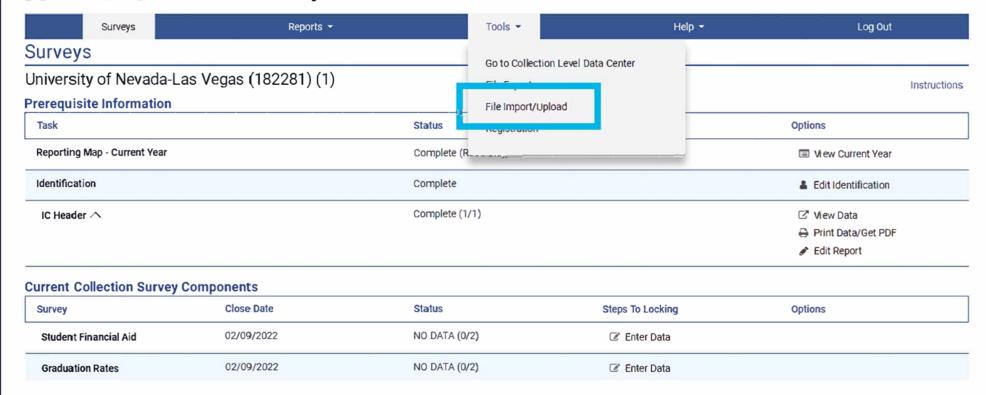
1								
2 1	1	Full-Time						
3 1	1	Undergraduate						
4 1	1	Male						
5			1	2	3		4	
6		Race	First Time	Transfer-In	Continueing	Total Degree-Seeking	Non-Degree	Total
7 1	1	Nonresident Alien	-	2	-	2	-	2
8 2	2	Hispanic	7	42	76	125	-	125
9 3	3	American Indian	2	-	-	2	-	2
10 4	4	Asian	1	7	13	21	-	21
11 5	5	Black	2	44	49	95	-	95
12 6	6	Pacific Islander	1	3	1	5	-	5
13	7	White	7	61	76	144	-	144
14 8	8	Multi	1	5	6	12	-	12
15 9	9	Unknown	1	6	6	13	-	13
16		Total	22	170	227	419	-	419
17								



Uploading data



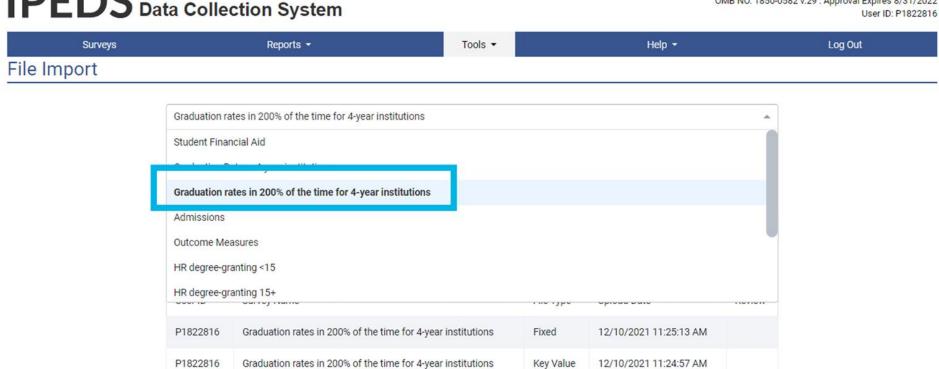
IPEDS HELP DESK (877) 225-2568 | ipedshelp@rti.org OMB NO. 1850-0582 v.29 : Approval Expires 8/31/2022 User ID: P1822816





IPEDS HELP DESK (877) 225-2568 | ipedshelp@rti.org

OMB NO. 1850-0582 v.29 : Approval Expires 8/31/2022

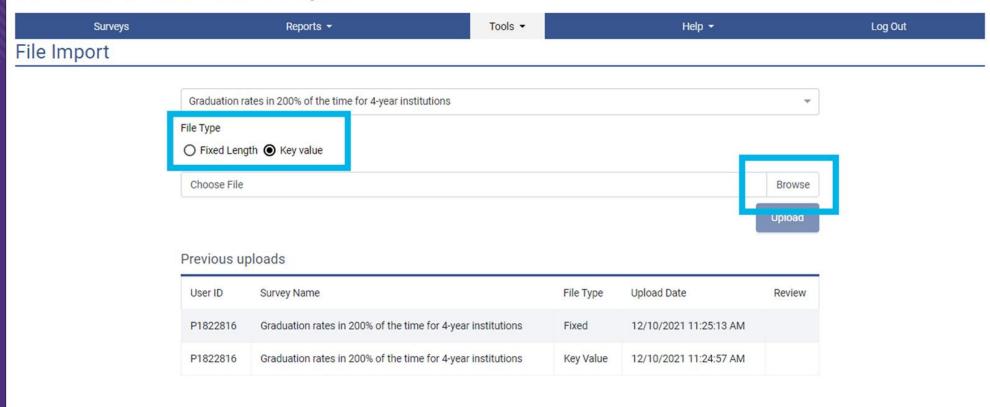




IPEDS HELP DESK (877) 225-2568 | ipedshelp@rti.org

OMB NO. 1850-0582 v.29 : Approval Expires 8/31/2022

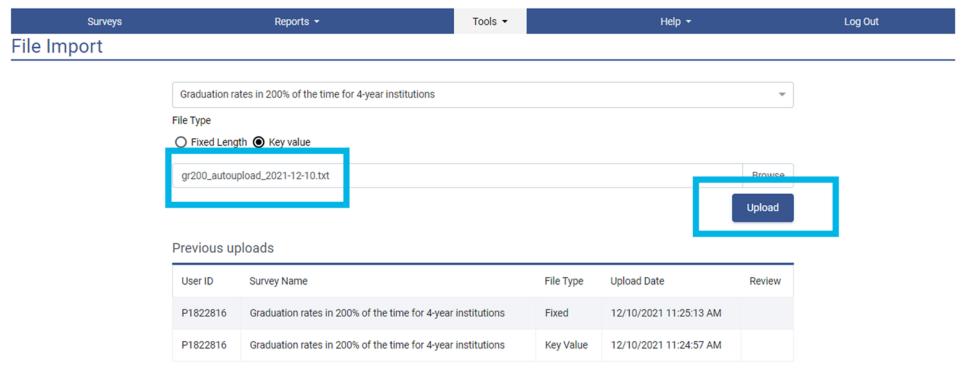
User ID: P1822816



IPEDS HELP DESK (877) 225-2568 | ipedshelp@rti.org

OMB NO. 1850-0582 v.29 : Approval Expires 8/31/2022

User ID: P1822816



May have trouble with Chrome



Review some Code



```
/*Part A Unduplicated Count*/
proc sql;
create table PartA as
     select
     case when status = 1 and population = 1 and student_classification = 1 then 1 /*Full-time, first-time degree/certificate-seeking
undergraduate*/
     when status = 1 and population = 2 and student_classification = 1 then 2 /*Full-time, transfer-in degree/certificate-seeking
undergraduate*/
     when status = 1 and population = 3 and student_classification = 1 then 3 /*Full-time, continuing degree/certificate-seeking
undergraduate*/
     when status = 1 and population = 4 and student_classification = 1 then 7 /*Full-time, non-degree/certificate-seeking undergraduate*/
     when status = 1 and student classification = 2 then 11 /*Full-time Graduate*/
     when status = 2 and population = 1 and student classification = 1 then 15 /*Part-time, first-time degree/certificate-seeking
undergraduate*/
     when status = 2 and population = 2 and student_classification = 1 then 16 /*Part-time, transfer-in degree/certificate-seeking
undergraduate*/
     when status = 2 and population = 3 and student_classification = 1 then 17 /*Part-time, continuing degree/certificate-seeking
undergraduate*/
     when status = 2 and population = 4 and student classification = 1 then 21 /*Part-time, non-degree/certificate-seeking
undergraduate*/
     when status = 2 and student classification = 2 then 25 /*Part-time Graduate*/
     else . end as LINE,
     RACE,
     SEX.
     count(*) as COUNT
     from student enrollment
     group by calculated LINE, RACE, SEX;
quit;
                                                                                                           🔀 TARLETON STATE
```

'Year'	ID	Type_A	Gender_Code	Race_Code	CIP_Code	Age_Code	Student_Level_B	Residence	Res_Code
2023	S000000001	25	1	7	99.0000	21	3	14	48
2022	S000000002	11	2	7	99.0000	8	3	14	48
2022	\$00000003	11	2	5	99.0000	9	3	14	48
			_			*	-		
2023	\$000000004	11	2	5	99.0000	9	3	14	48
2023	\$00000005	25	1	7	99.0000	21	3	14	48
2022	\$000000006	25	1	7	99.0000	21	3	14	48
2022	\$00000007	17	2	5	52.0000	21	1	14	48



```
proc sql;
create table Upload as /*Part A Totals*/
   select
   "UNITID=000000,SURVSECT=EF1,PART=A,CIPCODE=99.0000,LINE="||Type_A||",RACE=
   Race_Code | |",SEX=" | | Gender_Code | | ",COUNT=" | |
   Strip(Put(sum(sum(Student,0)),6.)) as Upload Length=2000
      from data group by Type_A, Gender_Code, Race_Code;
   insert into Upload /*Part A by select CIP codes*/
      select
   "UNITID=000000,SURVSECT=EF1,PART=A,CIPCODE="||CIP_Code||",LINE="||Type_A
   ",RACE="| | Race_Code | | ",SEX=" | | Gender_Code | | ",COUNT=" | |
   Strip(Put(sum(sum(Student,0)),6.)) as Upload
      from data where CIP_Code ne "99.0000" group by CIP_Code, Type_A,
Gender Code, Race Code;
```





Questions?

https://www.airweb.org/ 877-225-2568 IPEDSHELP@RTI.ORG IPEDS KNOWLEDGE EXCHANGE

Primary Resources

TARLETON STATE **UNIVERSITY**



TARLETON STATE UNIVERSITY.



John Carroll jcarroll@tarleton.edu



Scan the QR code to complete the session survey.



